**ETHOS 2019** 



# Bluetooth Beacon technology for personal exposure and behavior assessment

Ricardo Piedrahita, Michael Johnson, Jiawen Liao

January 2019

ETHOS: Seattle, USA




### Proximity sensing with Bluetooth

Beacons constantly emit unique Bluetooth signal – the signal strength is inversely related to distance

A logger placed in a room records presence by recording Beacon signal strength. Beacon Loggers (an embedded system made by BA) or Android phones can be used for logging

Helpful in situations where specific indoor locations and/or proximity to exposure sources is important







Bluetooth beacons (emitters)



Phone or Bluetooth system logger










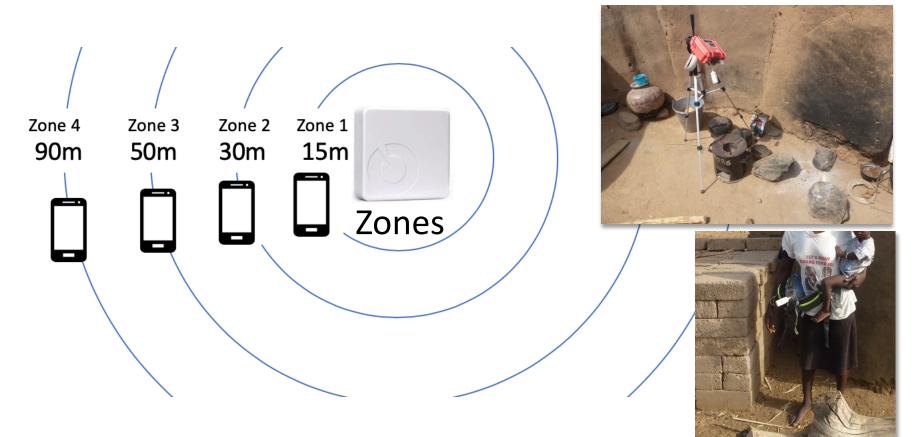
### Ghana REACCTING Beacon Deployment

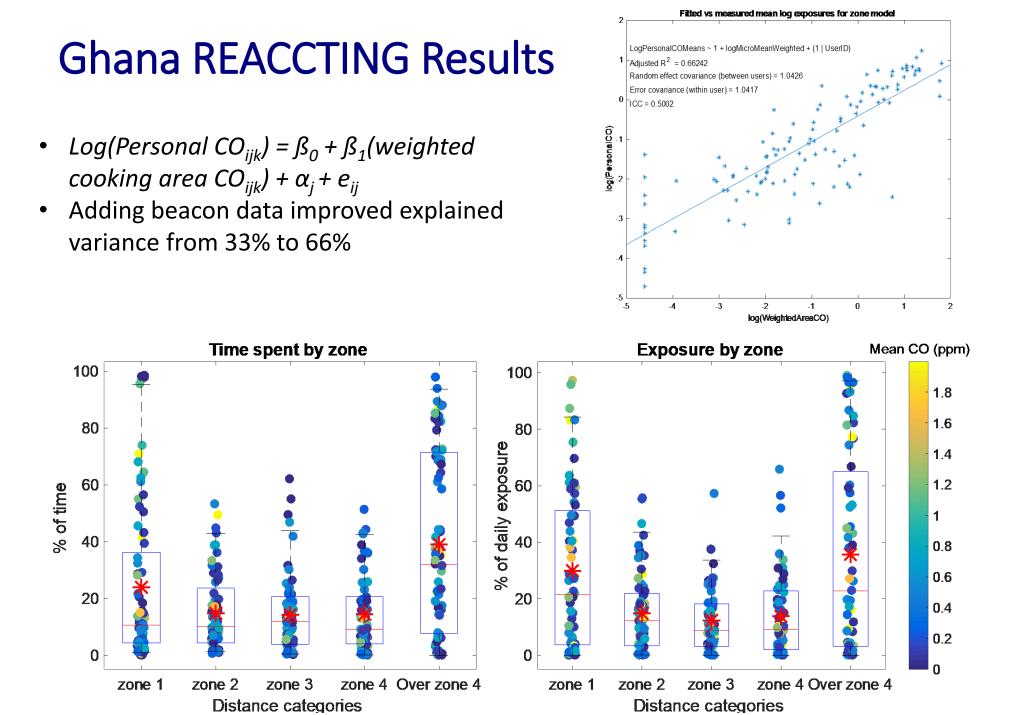


## Project: Ghana REACCTING

- How much exposure during cooking events?
  - Time-activity model related personal exposure of CO to time-activity categories derived from location and stove usage data
- Where are exposures are coming from (e.g. home vs. away)?

Time-location model related personal exposure of CO to 'zones' and stove groups



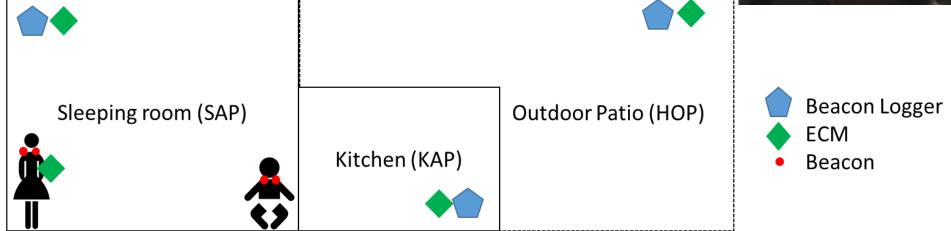


# Projects: HAPIN (Household Air Pollution Intervention Network)

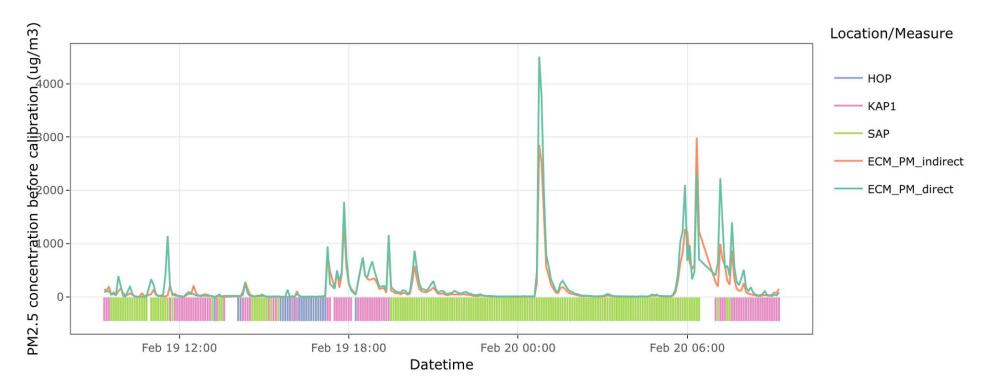
- Beacons worn by infants (and some mothers)
- Beacon Loggers placed with microenvironment pollution monitors in the kitchens, bedrooms, and another room where they spend time
- Used to generate indirect exposure estimates for the infants







### HAPIN Guatemala Piloting Results



Spearman correlation between mothers' direct and indirect/kitchen measurement

R between mothers' direct and indirect PM <sub>2.5</sub> measure	0.86
R between mothers' direct and kitchen PM <sub>2.5</sub> measure	0.64

#### Summary

- Reduces uncertainties/bias associated with time recall
- Small sensors allow for practical application with infants or small children
- Provides unique method for granular proximity data
- Has demonstrated good performance for estimating personal exposures based on location
- Best used for areas where indoor exposure is heterogenous
- Requires a fair amount of data processing

mjohnson@berkeleyair.com rpiedrahita@berkeleyair.com www.berkeleyair.com



BERKELEY AIR MONITORING GROUP

### Thank you



### Additional slides



### **Beacon Loggers**


- Instead of using Android phones for Beacon logging, BA Beacon Loggers can be used
- They are programmed to log data upon connection to a USB power supply
  - The first sample is logged 70 seconds after power-on, and they log every 20 seconds
- The Berkeley Air Monitoring Group ID tag should be used as the Device ID. A different number appears in the file name, which is also labelled on the case for use in analysis.







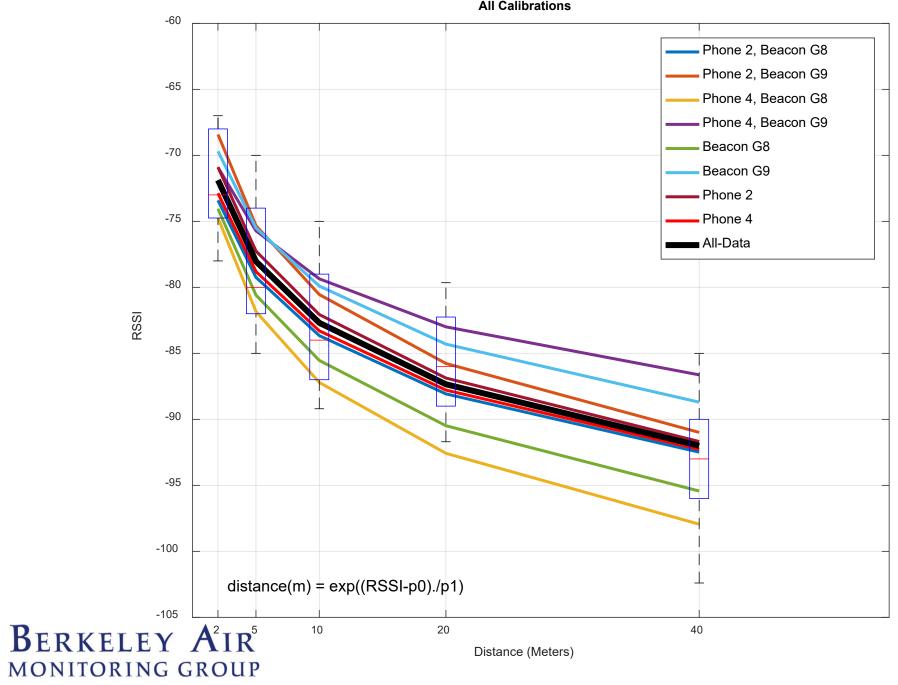
### Beacon Logger Design



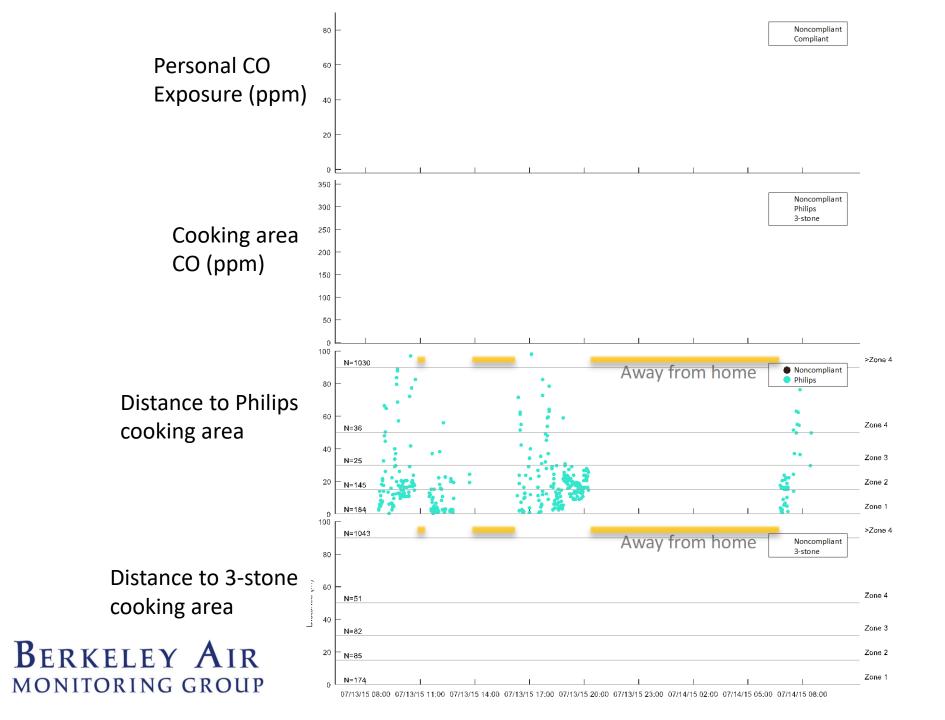
### **Beacon Logger operation**

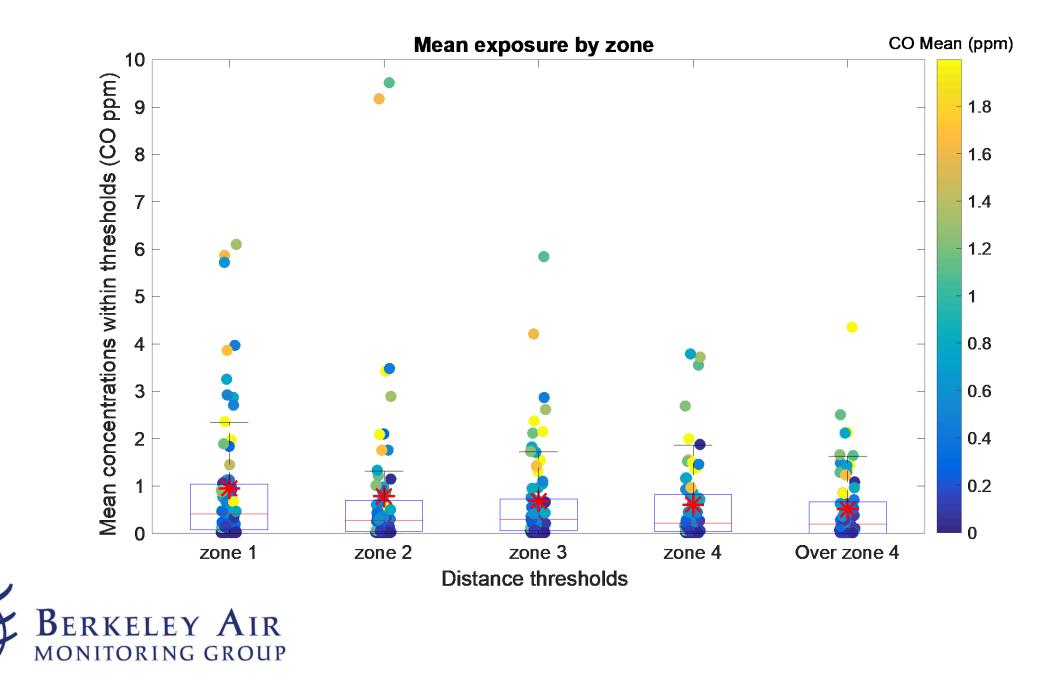
- They run continuously for 48h with a USB battery sized 6700mAh or greater. We recommend 7000mAh+ batteries to account for capacity reduction over time
- Time stamps are logged in UTC-0 time
- Data is logged to the microSD card
- Light on USB dongle flashes blue when logging





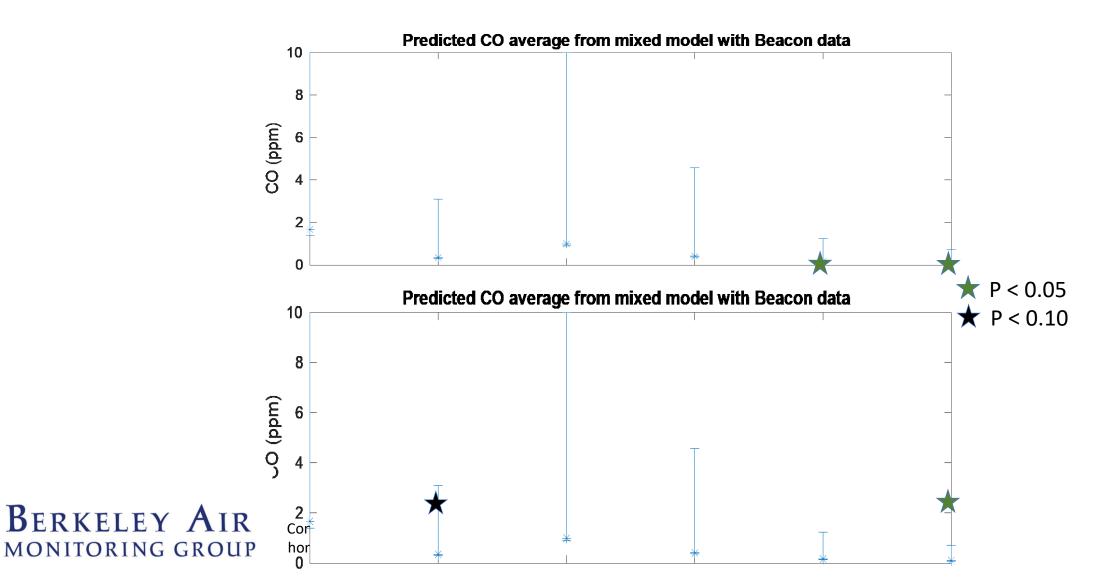
**All Calibrations** 





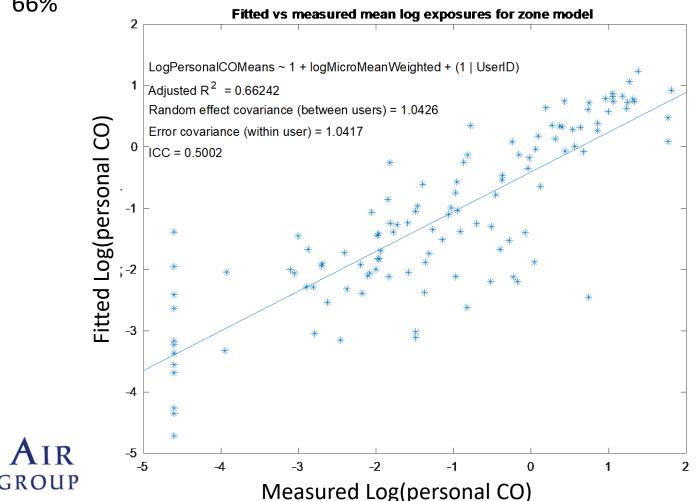
### Time-activity categorized model

 $Log(Total personal CO_{ijk}) = \beta_0 + \beta_1(TimeActivity_k) + \alpha_j + e_{ij}$ 



#### Predicting personal CO from microenvironment CO and Beacon data

- Log(Personal CO<sub>ijk</sub>) =  $\beta_0 + \beta_1$ (weighted cooking area CO<sub>ijk</sub>) +  $\alpha_i + e_{ij}$
- Adding beacon data improved explained variance from 33% to 66%





### Beacon placement

- Place on both shoulders, with the soft side of the Beacon facing up
- One successful implementation of sampling shirts has been to provide the mother with two shirts for their child, in case the first gets dirty. They are then both collected from the mother, washed and reused in another deployment.

